



Build Own Business of SULFUR PONDER

DEMANDABLE AND PROFITABLE BUSINESS PRODUCTION IS SULFUR POWDER

https://www.niir.org https://www.entrepreneurindia.co





INTRODUCTION

The majority of the crystalline, yellow substance known as sulphur powder is sulphur. It has a wide range of industrial uses and is frequently included in fertilizers or fungicides. Sulphur powder can also be used to increase the suppleness and strength of rubber products. In a number of industrial operations, like the production of aluminum or bauxite, sulphur powder is also employed.

www.niir.org



USES AND APPLICATIONS

One of the principal applications for sulphur powder is the production of sulphuric acid, a colorless, caustic liquid used largely as an oxidizing agent. Sulfur and nitric acid are heated for around two hours to achieve this. Distillation at a lower pressure is then used to refine the final product.

> Visit this Page for More Information: <u>Start a Business in</u> <u>Chemical Industry Projects</u>



www.entrepreneurindia.co



In addition, a variety of rubber, nylon, detergents, matches, soaps, and polishes are made using sulphur powder. It also functions in gunpowder as an oxidant. In addition to these industrial uses, sulphur powder offers medicinal properties that have been used for ages.

Related Business Plan: <u>Sulphur Powder</u>





MANUFACTURING PROCESS

The first step in making sulphur powder is heating the sulphide ores. As a result, a gas is created, which is then mixed with a stream of hydrogen to make sulphur dioxide. The Sulphur Dioxide is then liquefied to produce liquid sulphur.





Then, this liquid sulphur is heated until it vaporizes and transforms into molten sulphur. Then, it is either allowed to harden or placed into moulds to create blocks of sulphur powder. The blocks are cleaned before being divided into pieces, dried, and packaged for delivery.

Read Similar Articles: CHEMICAL INDUSTRY







BENEFITS OF STARTING SULPHUR POWDER BUSINESS

Sulfur powder business startups have a number of benefits. One is that the demand for sulphur powder is rising. This industry also benefits from having few competitors and being an easy market to enter. Finally, you could purchase Sulphur Powder in large quantities at less money.

www.niir.org

www.entrepreneurindia.co



To carefully diversify your portfolio, you might also wish to consider making an investment in sulphur powder. Sulphur Powder is a fantastic, high-potential investment choice overall. Knowing how much money you have to invest, what kind of skills or expertise you'll need, and when your company will start making money are all crucial.

> Read our book here: <u>Chemical</u> <u>Technology (Organic, Inorganic,</u> <u>Industrial), Fine Chemicals</u>





MARKET SIZE IN INDIA

Sulfur powder, often known as sulphuric acid, is used in a variety of industrial processes. It is mostly employed in the production of metals and chemicals. India is regarded to be one of the biggest producers and exporters of sulphur powder worldwide.





The market for sulphur powder in India is expected to grow steadily with few fluctuations. One country alone produces almost 90% of the world's supply and exports 30-35 million tonnes a year. The average annual exporting sector production of 1.5 million tonnes meets more than half of the nation's demand. Since India's economy is growing at a rate of 7% yearly and its population is expected to reach 1750 crore by 2026, there is still a tonne of room for growth in this sector.





For the importation of these items, many other countries throughout the world have looked to India. However, India's exports account for 40% of China's imports and 30% of the nation's own consumption as a result of its close proximity to China. Anyone would be crazy not to try their hand at running their own sulphur powder business given all these advantages.



www.entrepreneurindia.co



GLOBAL MARKET OUTLOOK

At a compound annual growth rate (CAGR) of 4.3%, the size of the worldwide sulphur mining market is anticipated to increase from \$9.95 billion in 2021 to \$10.38 billion in 2022.



Watch Video: <u>Stabilized Insoluble</u> <u>Sulfur Manufacturing | Production</u> <u>of Insoluble Sulphur Stabilizing</u> <u>Agent</u>

www.entrepreneurindia.co



At a compound yearly growth rate (CAGR) of 2.5%, the size of the worldwide sulphur mining market is anticipated to increase to \$11.46 billion in 2026. This multinational company develops a number of applications, such as those for the production of glass, fire-resistant goods, rubber, textiles, and other products. The fact that sulphur powder can be used as an alternative fuel is one of the main causes of this enormous rise in demand for it.

> Related Feasibility Study Reports: <u>Sulphur Powder - Manufacturing Plant</u>, <u>Detailed Project Report, Profile, Business Plan, Industry Trends, Market</u> <u>Research, Survey, Manufacturing Process, Machinery, Raw Materials</u>, <u>Feasibility Study, Investment Opportunities, Cost And Revenue, Plant Layout</u>

www.niir.org



Urbanization and economic expansion in developing nations like China, India, and Brazil are other factors. It has been noted that the demand for sulphur powders will expand steadily for each application as a result of increased government investment in a variety of industries, including textiles, petrochemicals, construction materials, and others. In addition to these sectors, the manufacture of cement and the use of pigments are projected to be other sources of demand that propel the sulphur powder market.

> Watch other Informative Videos: <u>Chemicals (Organic,</u> <u>Inorganic, Industrial</u>)

www.niir.org



KEY PLAYERS

- H.J. Baker and Bro., LLC
- Tranquility Products
- Shanxi Jiajifeng Agriculture
- J K Industries
- Greenway Biotech
- Reade International Corp
- Maruti Corporation
- S-Oil Co., Ltd

- Tiger-Sul, Inc.
- NEAIS (Said Ali Ghodran Group)
- Coogee Chemicals
- NTCS Group.
- Georgia Gulf Sulfur Inc
- Shandong Linyi Golden Sulphur Chemical Co., Ltd.
- Miwon Commercial Co., Ltd.
- Shandong Xinglilai New Material
- Technology Co., Ltd.



PROJECT

AT A

GLANCE

www.entrepreneurindia.co

COST OF PROJECT

MEANS OF FINANCE

Particulars	Existing	Proposed	Total	Particulars	Existing	Proposed	Total
Land & Site Development Exp.	0.00	1680.00	1680.00	Capital	0.00	1349.48	1349.48
Buildings	0.00	1750.80	1750.80	Share Premium	0.00	0.00	0.00
Plant & Machineries	0.00	1532.00	1532.00	Other Type Share Capital	0.00	0.00	0.00
Motor Vehicles	0.00	10.00	10.00	Reserves & Surplus	0.00	0.00	0.00
Office Automation Equipments	0.00	47.50	47.50	Cash Subsidy	0.00	0.00	0.00
Technical Knowhow Fees & Exp.	0.00	25.00	25.00	Internal Cash Accruals	0.00	0.00	0.00
Franchise & Other Deposits	0.00	0.00	0.00	Long/Medium Term Borrowings	0.00	4048.45	4048.45
Preliminary& Pre-operative Exp	0.00	1.00	1.00	Debentures / Bonds	0.00	0.00	0.00
Provision for Contingencies	0.00	139.00	139.00	Unsecured Loans/Deposits	0.00	0.00	0.00
Margin Money - Working Capital	0.00	212.63	212.63				
ΤΟΤΑΙ	0.00	5397.93	5397.93	TOTAL	0.00	5397.93	5397.93

Year	Annualised	1	Book Value	Debt	Dividend	Retained Ea	arnings	Payout	Probable Market Price	P/E Ratio	Yield Price/ Book Value
	EPS	CEPS	Per Share		Per Share	Per Share				No.of Times	
			i el silare		i el share	i el silure					
	USD	USD	USD	USD	USD	%	USD	%	USD		%
1-2	615.15	930.88	625.15	2400.00	0.00	100.00	615.15	0.00	615.15	1.00	0.00
0.0	055.02	1121 14	1400.00	1800.00	0.00	100.00	055 02	0.00	055 02	1.00	0.00
2-3	855.83	1131.14	1480.98	1800.00	0.00	100.00	855.83	0.00	855.83	1.00	0.00
3-4	1095.10	1335.41	2576.08	1200.00	0.00	100.00	1095.10	0.00	1095.10	1.00	0.00
4-5	1329.51	1539.49	3905.59	600.00	0.00	100.00	1329.51	0.00	1329.51	1.00	0.00
5-6	1557.66	1741.33	5463.25	0.00	0.00	100.00	1557.66	0.00	1557.66	1.00	0.00

Year	D. S. C. R.			Debt / - Deposits Debt	Equity as- Equity	Total Net Worth	Return on Net Worth				Assets Turnover Ratio	Current Ratio		
	Individual	Cumulative	Overall					GPM	PBT	ΡΑΤ	Net Contributi on	P/V Ratio		
	(Number o	f times)		(Number o	f times)	%	%	%	%	%		%		
						,.	/0	,.	,.	/0		,0		
Initial				3.00	3.00									
1-2	1.38	1.38		1.49	1.49	2.02		16.77%	11. 97 %	8.14%	3362.82	32.97%	1.56	0.92
2-3	1.65	1.51		0.73	0.73	1.13		1 8.49 %	14.88%	9.7 1%	3901.21	32.78%	1.68	1.26
			1.07											
3-4	1.97	1.65	1.97	0.34	0.34	0.65		19.65%	16.96%	10.87%	4458.00	32.78%	1.71	1.67
4-5	2.35	1.81		0.12	0.12	0.38		20.44%	18. 4 6%	11. 73 %	5014.79	32.78%	1.68	2.12
5-6	2.79	1.97		0.00	0.00	0.22		20.95%	19.55%	12.36%	5571.58	32.77%	1.61	3.73

BEP

BEP - Maximum Utilisation Year	5
Cash BEP (% of Installed Capacity)	35.85%
Total BEP (% of Installed Capacity)	40.30%
IRR, PAYBACK and FACR	
Internal Rate of Return (In %age)	23.86%
Payback Period of the Project is (In Years)	2 Years 7 Months

4.667

Fixed Assets Coverage Ratio (No. of times)



TABLE



CONTENT

www.entrepreneurindia.co



1.INTRODUCTION

2.ROLE OF SULPHUR IN PLANT GROWTH AND DEVELOPMENT 3.SULPHUR FERTILIZER USE 4.SULPHUR DEFICIENCY SOURCES AND SYMPTOMS 5.SULPHUR FERTILIZER AND CROP YIELD 6.PROPERTIES

1.Physical Properties

2.Chemical Properties

7.MARKET SURVEY

1.Key Facts about the Sulphur Fertilizer Market

2.Key Themes Affecting the Sulphur Fertilizer Market

3. Foreign Trade Figures of Tanzania

1.Foreign Trade in Figures
2.International Economic Cooperation
3.Main Partner Countries
4.Main Products
5.Main Services



8.EXPORT & IMPORT: ALL COUNTRIES

1:Export: All Countries

2.Import: All Countries

9.PRODUCT DETAILS

1.Drawn and Ironed 2 Piece Aluminium Cans

2.Basic Can Criteria

3.Can Shapes

10.PRODUCTS FEATURES AND USAGE

1.Beer and Beverage Two-Piece Can Features

2.Nomenclature

3.2-piece DWI Can Dimensions

11.MANUFACTURING PROCESS

1.Description

12.PROCESS FLOW DIAGRAM

13.SUPPLIERS OF PLANT & MACHINERY

14.SUPPLIERS OF RAW MATERIAL



- • •
-

15.PHOTOGRAPHS/IMAGES FOR REFERENCE

- 1.Machinery Photographs
- 2.Raw Material Photographs
- **3.Product Photographs**
- **16.PLANT LAYOUT**

17.QUOTATION OF PLANT, MACHINERY AND EQUIPMENTS FROM SUPPLIER


• • • •





#Sulphurpowder, #Sulphurmanufacturers, #Sulphur, #Powder, #Sulphurproduction, #Sulphurpowderplant, #Pharmaceutical, #Pharmaceuticalindustry, #Chemical, #Chemicalindustry, #Chemicalsector, #Sulphurmarket, #Sulphurindustry, #Entrepreneurs, #Businessplan, #Startupideas, #Businessconsultant, #Businessideas, #Startupbusiness,









- 1. How has the Sulfur Powder industry performed so far and how will it perform in the coming years?
- 2. What is the Business Feasibility Study of Sulfur Powder Plant ?
- 3. What are the requirements of Working Capital for setting up the Sulfur Powder Plant ?
- 4. What is the structure of Sulfur Powder Plant and who are the key/major players?





- 5. What is the total Startup cost for setting up the Sulfur Powder plant?
- 6. What are the operating costs for setting up the Sulfur Powder Plant ?
- 7. What are the machinery and equipment requirements for setting up the Sulfur Powder Plant ?
- 8. Who are the Suppliers and Manufacturers of Plant & Machinery for setting up the Sulfur Powder Plant ?
- 9. What are the requirements of raw material for setting up the Sulfur Powder Plant ?



10.Who are the Suppliers and Manufacturers of Raw materials for setting up the Sulfur Powder Plant? **11.** What is the Manufacturing Process of Sulfur Powder Plant? **12.**What is the total size of land required for setting up the Sulfur **Powder Plant? 13.**What will be the income and expenditures for Sulfur Powder **Plant?**

14.What are the Projected Balance Sheets of Sulfur Powder Plant?



15. What are the requirement of utilities and overheads for setting up the Sulfur Powder Plant? 16.What is the Built up Area Requirement and cost for setting up the Sulfur Powder Plant? **17.What are the Personnel (Manpower) Requirements for setting** up the Sulfur Powder Plant? **18.What are Statistics of Import & Export for Sulfur Powder Industry? 19.What is the time required to break-even?**



www.niir.org







- 20.What is the Break-Even Analysis of Sulfur Powder Plant?
 21.What are the Project financials of Sulfur Powder Plant ?
 22.What are the Profitability Ratios of Sulfur Powder Plant?
 23.What is the Sensitivity Analysis-Price/Volume of Sulfur Powder Plant ?
- 24.What are the Projected Pay-Back Period and IRR of Sulfur Powder Plant?



25.What is the Process Flow Sheet Diagram of Sulfur Powder Plant?

26.What are the Market Opportunities for setting up the Sulfur Powder Plant?

27.What is the Market Study and Assessment for setting up the Sulfur Powder Plant?

28.What is the Plant Layout for setting up the Sulfur Powder Plant?



Financial Statements of the Business

Project at a Glance	Annexure
Assumptions for Profitability workings	1
Plant Economics	2
Production Schedule	3
Land & Building Factory Land & Building Site Development Expenses	4
	Assumptions for Profitability workings Plant Economics. Production Schedule. Land & Building. Factory Land & Building

-	-	-	-
	•	•	-



Furniture & Fixtures Pre-operative and Preliminary Expenses Technical Knowhow Provision of Contingencies Working Capital Requirement Per Month......7 **Raw Material Packing Material** Lab & ETP Chemical Cost **Consumable Store**







www.entrepreneurindia.co







- Annexure 1 :: Cost of Project and Means of Finance
- Annexure 2 :: Profitability and Net Cash Accruals
- Revenue/Income/Realisation
- Expenses/Cost of Products/Services/Items
- Gross Profit
- Financial Charges
- Total Cost of Sales
- Net Profit After Taxes
- Net Cash Accruals







- Annexure 3 :: Assessment of Working Capital requirements
- **Current Assets**
- **Gross Working Capital**
- **Current Liabilities**
- **Net Working Capital**
- Working Note for Calculation of Work-in-process
- Annexure 4 :: Sources and Disposition of Funds









• Annexure 5 :: Projected Balance Sheets

- ROI (Average of Fixed Assets)
 RONW (Average of Share Capital)
 ROI (Average of Total Assets)
- Annexure 6 :: Profitability Ratios
- **D.S.C.R**
- Earnings Per Share (EPS)
 Debt Equity Ratio

www.entrepreneurindia.co







• Annexure 7 :: Break-Even Analysis

- Variable Cost & Expenses
- Semi-Variable/Semi-Fixed Expenses
- Profit Volume Ratio (PVR)
- Fixed Expenses / Cost
- **B.E.P**









• Annexure 8 to 11 :: Sensitivity Analysis-Price/Volume

- Resultant N.P.B.T
- Resultant D.S.C.R
- Resultant PV Ratio
- Resultant DER
- Resultant ROI
- Resultant BEP









- Annexure 12 :: Shareholding Pattern and Stake Status
- Equity Capital
- Preference Share Capital
- Annexure 13 :: Quantitative Details-Output/Sales/Stocks
- Determined Capacity P.A of Products/Services
- Achievable Efficiency/Yield % of Products/Services/Items
- Net Usable Load/Capacity of Products/Services/Items
- Expected Sales/ Revenue/ Income of Products/ Services/ Items









Product wise Domestic Sales Realisation Annexure 14 •• **Total Raw Material Cost** Annexure 15 ••• Annexure 16 **Raw Material Cost per unit** ••• **Total Lab & ETP Chemical Cost** Annexure 17 ••• **Consumables, Store etc.** Annexure 18 ••• **Packing Material Cost** Annexure 19 ••• **Packing Material Cost Per Unit** Annexure 20 •••







- Annexure 21 :: Employees Expenses
- Annexure 22 :: Fuel Expenses
- Annexure 23 :: Power/Electricity Expenses
- Annexure 24 :: Royalty & Other Charges
- Annexure 25 :: Repairs & Maintenance Expenses
- Annexure 26 :: Other Manufacturing Expenses
- Annexure 27 :: Administration Expenses
- Annexure 28 :: Selling Expenses

www.entrepreneurindia.co







- Annexure 29 :: Depreciation Charges as per Books (Total)
- Annexure 30 :: Depreciation Charges as per Books (P & M)
- Annexure 31 :: Depreciation Charges as per IT Act WDV (Total)
- Annexure 32 :: Depreciation Charges as per IT Act WDV (P & M)
- Annexure 33 :: Interest and Repayment Term Loans
- Annexure 34 :: Tax on Profits
- Annexure 35 :: Projected Pay-Back Period and IRR







For more Business Plans and further details, visit at:

Project Reports & Profiles

BOOKS & DATABASES

Market Research Report

www.entrepreneurindia.co

<u>www.niir.org</u>





Looking for a Startup Consulting Services, Click Here





Start a Business in Africa, Click Here



Start a Business in India, <u>Click Here</u>



Start a Business in Middle East, Click Here



Start a Business in Asia, <u>Click Here</u>



Start a Business in Potential Countries for Doing Business, <u>Click Here</u>



Best Industry for Doing Business, <u>Click Here</u>



Business Ideas with Low, Medium & High Investment, Click Here



Looking for Most Demandable Business Ideas for Startups, Click Here







www.entrepreneurindia.co





- ✓ The Business Plan helps you to identify a profitable project for investing or diversifying into by throwing light to crucial areas like industry size, market potential of the product and reasons for investing in the product
- ✓ This Business Plan provides vital information on the product like it's characteristics and segmentation
- \checkmark This Business Plan helps you market and place the product correctly
 - by identifying the target customer group of the product







 \checkmark This Business Plan helps you understand the viability of the

project by disclosing details like machinery required, project

costs and snapshot of other project financials

- ✓ The Business Plan provides a glimpse of government regulations applicable on the industry
- \checkmark The Business Plan provides forecasts of key parameters which

helps anticipate the industry performance and make sound

business decisions







www.entrepreneurindia.co





- Our research reports broadly cover Indian markets, present analysis, outlook and forecast for a period of five years.
 The market forecasts are developed on the basis of secondary
 - research and are cross-validated through interactions with the industry players
- We use reliable sources of information and databases. And information from such sources is processed by us and included in the report





How to Choose The Right Business For You?

Free Instant Online Project Identification and Selection Service

Our Team has simplified the process for you by providing a "Free Instant **Online Project Identification & Selection**" search facility to identify Businesses based on multiple search parameters related to project costs namely: Plant & Machinery Cost, Total Capital Investment, Cost of the project, Rate of Return% (ROR) and Break Even Point % (BEP). You can sort the Business Ideas on the basis of mentioned pointers and identify a suitable Business Plan matching your investment requisites......Read more





Download Complete List of Project Reports

- Detailed Project Reports
- Visit:-https://www.entrepreneurindia.co/complete-project-list

NPCS is manned by engineers, planners, specialists, financial experts, economic analysts and design specialists with extensive experience in the related industries. Our Market Survey cum Detailed Techno Economic Feasibility Report provides an insight of market in India. The report assesses the market sizing and growth of the Industry. While expanding a current business or while venturing into new business, entrepreneurs are often faced with the dilemma of zeroing in on a suitable product/line.







And before diversifying/venturing into any product, they wish to study the following aspects of the identified product:

- Good Present/Future Demand
- Export-Import Market Potential
- Raw Material & Manpower Availability
- Project Costs and Payback Period

The Business Plan covers all aspect of business, from analyzing the market, confirming availability of various necessities such as Manufacturing Plant, Detailed Project Report, Profile, Business Plan, Industry Trends, Market Research, Survey, Manufacturing Process, Machinery, Raw Materials, Feasibility Study, Investment Opportunities, Cost and Revenue, Plant Economics, Production Schedule,







Working Capital Requirement, uses and applications, Plant Layout, Project Financials, Process Flow Sheet, Cost of Project, Projected Balance Sheets, Profitability Ratios, Break Even Analysis. The DPR (Detailed Project Report) is formulated by highly accomplished and experienced consultants and the market research and analysis are supported by a panel of experts and digitalized data bank. We at NPCS, through our reliable expertise in the project consultancy and market research field, have demystified the situation by putting forward the emerging business opportunity in India along with its

business prospects......<u>Read more</u>







A trusted and leading name in the industry, we have been putting forth exceptionally integrated and comprehensive technical consultancy services. We believe that project consultancy serves as a critical element for the success of your projects. Moreover, we keep in mind that no client is the same and nor are the requirements. Therefore, we ensure uniqueness in every service you avail from us.



What do we offer?



- Selection of Right Business Ideas For You (Project Identification)
- Detailed Project Reports/Pre-feasibility Reports
- Market Research Reports
- Business Plan
- Technology Books and Directory
- Industry Trend
- Databases on CD-ROM
- Laboratory Testing Services
- Turnkey Project Consultancy/Solutions
- Entrepreneur India (An Industrial Monthly Journal)





- We have two decades long experience in project consultancy and market research field
- We empower our customers with the prerequisite know-how to take sound business decisions
- We help catalyze business growth by providing distinctive and profound market analysis
- We serve a wide array of customers , from individual entrepreneurs to Corporations and Foreign Investors
- We use authentic & reliable sources to ensure business precision



(npcs

Who do we Serve?

- Public-sector Companies
- Corporates
- Government Undertakings
- Individual Entrepreneurs
- o NRI's

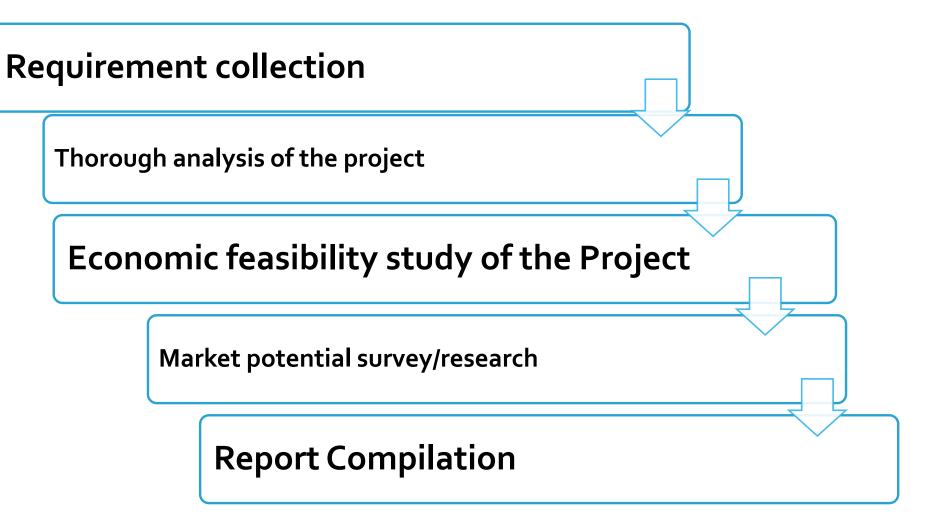
- Foreign Investors
- Non-profit Organizations, NBFC's
- Educational Institutions
- Embassies & Consulates
- Consultancies
- Industry / trade associations















npcs	Sectors We Cover Cont	(npcs)
• • • •	 Dairy/Milk Processing 	AN ISO 9001 : 2015 CERTIFIED COMPANY
	o Disinfectants, Pesticides, Insecticides, Mosquito Repellents,	
	 Electrical, Electronic And Computer based Projects 	
	 Essential Oils, Oils & Fats And Allied 	
	 Engineering Goods 	
	 Fibre Glass & Float Glass 	
	 Fast Moving Consumer Goods 	
	 Food, Bakery, Agro Processing 	
	 Fruits & Vegetables Processing 	
	 Ferro Alloys Based Projects 	
	 Fertilizers & Biofertilizers 	
	 Ginger & Ginger Based Projects 	
	 Herbs And Medicinal Cultivation And Jatropha (Biofuel) 	
	 Hotel & Hospitability Projects 	
	 Hospital Based Projects 	
	 Herbal Based Projects 	
	 Inks, Stationery And Export Industries 	
	 Infrastructure Projects 	
	 Jute & Jute Based Products 	
www.niir.org		www.entrepreneurindia.co





- Leather And Leather Based Projects
 - Leisure & Entertainment Based Projects
 - Livestock Farming Of Birds & Animals
 - Minerals And Minerals
 - Maize Processing(Wet Milling) & Maize Based Projects
 - Medical Plastics, Disposables Plastic Syringe, Blood Bags
 - o Organic Farming, Neem Products Etc.
 - o Paints, Pigments, Varnish & Lacquer
 - Paper And Paper Board, Paper Recycling Projects
 - Printing Inks
 - Packaging Based Projects
 - Perfumes, Cosmetics And Flavours
 - Power Generation Based Projects & Renewable Energy Based Projects
 - Pharmaceuticals And Drugs
 - Plantations, Farming And Cultivations
 - Plastic Film, Plastic Waste And Plastic Compounds
 - Plastic, PVC, PET, HDPE, LDPE Etc.





- Potato And Potato Based Projects
- Printing And Packaging
- Real Estate, Leisure And Hospitality
- Rubber And Rubber Products
- Soaps And Detergents
- Stationary Products
- \circ $\,$ Spices And Snacks Food $\,$
- Steel & Steel Products
- o Textile Auxiliary And Chemicals
- Township & Residential Complex
- Textiles And Readymade Garments
- Waste Management & Recycling
- Wood & Wood Products
- Water Industry(Packaged Drinking Water & Mineral Water)
- Wire & Cable









- To get a detailed scenario of the industry along with its structure and classification
 - To provide a comprehensive analysis of the industry by covering aspects like:
 - Growth drivers of the industry
 - Latest market trends
 - Insights on regulatory framework
 - SWOT Analysis
 - Demand-Supply Situation
 - Foreign Trade
 - Porters 5 Forces Analysis
 - To provide forecasts of key parameters which helps to anticipate the industry performance
 - To help chart growth trajectory of a business by detailing the factors that affect the industry growth
 - To help an entrepreneur/manager in keeping abreast with the changes in the industry
 - To evaluate the competitive landscape of the industry by detailing:
 - Key players with their market shares
 - Financial comparison of present players







- Venturist/Capitalists
- Entrepreneur/Companies
- Industry Researchers
- Investment Funds
- Foreign Investors, NRI's
- Project Consultants/Chartered Accountants
- Banks
- Corporates

Click here for list



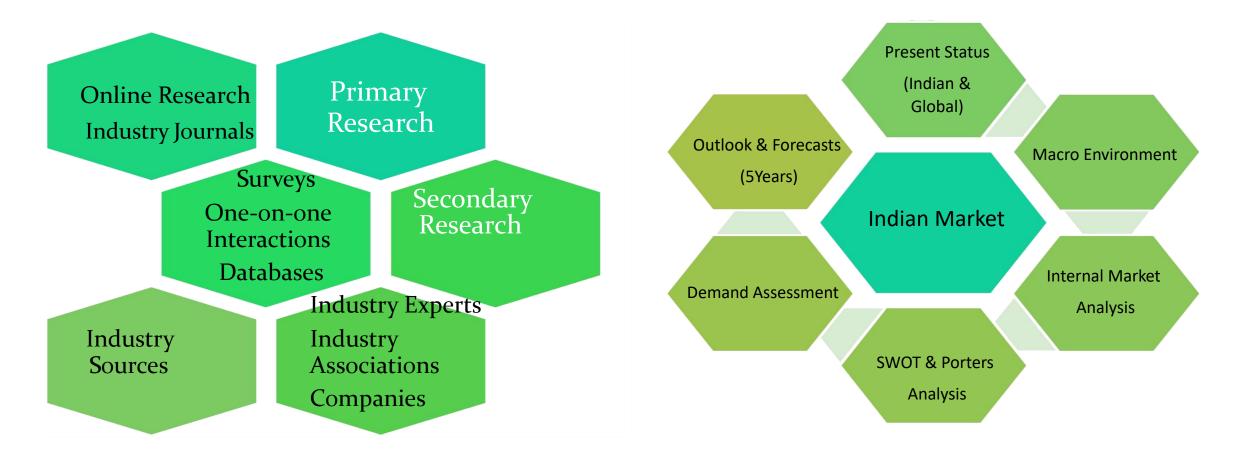
<u>www.niir.org</u>











www.entrepreneurindia.co







∞Our research team comprises of experts from various financial fields:
∞MBA's

Industry Researchers

∞Financial Planners

 ∞ Research veterans with decades of experience



<u>www.niir.org</u>









www.entrepreneurindia.co











Take a look at NIIR PROJECT CONSULTANCY SERVICES **on #Street View**

google-street-view

Locate us on Google Maps

www.entrepreneurindia.co









Contact US *NIIR PROJECT CONSULTANCY SERVICES* Entrepreneur India

- 106-E, Kamla Nagar, Opp. Mall ST,
- New Delhi-110007, India.
- Email: <u>npcs.ei@gmail.com</u> , <u>info@entrepreneurindia.co</u>
- Tel: +91-11-23843955, 23845654, 23845886
- Mobile: +91-9097075054, 8800733955
- Fax: +91-11-23845886
- Website : <u>www.entrepreneurindia.co</u> , <u>www.niir.org</u>
- Take a look at NIR PROJECT CONSULTANCY SERVICES on #StreetView

google-street-view









https://www.linkedin.com/company/niir-projectconsultancy-services



https://www.facebook.com/NIIR.ORG



https://www.youtube.com/user/NIIRproject



https://twitter.com/npcs_in



https://www.pinterest.com/npcsindia/



https://www.instagram.com/





THANK YOU

For more information, visit us at:

www.entrepreneurindia.co